

## Exchange with EU Heads of Mission

Liz Canavan, Deputy Chair NESC & Assistant Secretary, Department of the Taoiseach

Larry O'Connell, Director, NESC

Cathal FitzGerald, Senior Analyst, NESC



### Work Programme 2023/24

Economy, Resilience & Vulnerability

Housing, Land & Sustainable Development

Just Transition, Agriculture & Land Use

Natural Capital & Accounting

Shared Island: Social Enterprise & Climate and Biodiversity

Well-Being Frameworks: Inequality



The NESC work programme is subject to change, on foot of requests by the Taoiseach and Government, and considerations that may be put forward by NESC itself, based on its own analysis and informed by its consultation with stakeholders.






CONFIDENTIAL

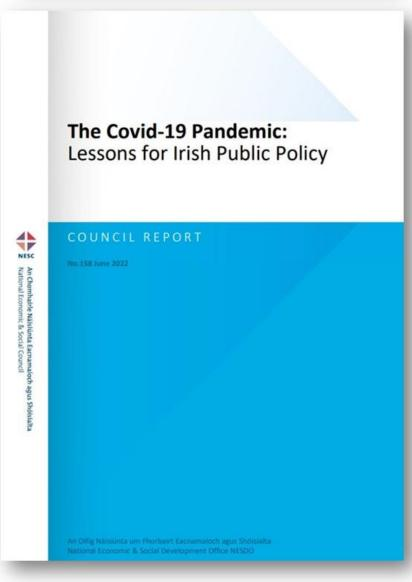
Understanding the Irish Economy in a Time of Turbulence




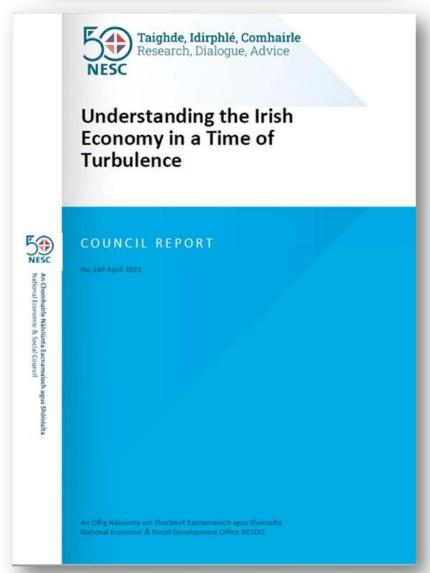
#### Background to the Report

- Promotion of medium-term strategic thinking
- NESC Report 158
  - 'The Covid-19 Pandemic: Lessons for Irish Public Policy'
- Context in April 2022
- Request to consider the cost-of-living crisis...
- •... within a broader context
- NESC Report 160
  - 'Understanding the Irish Economy in a Time of Turbulence'











## Contents of the Report

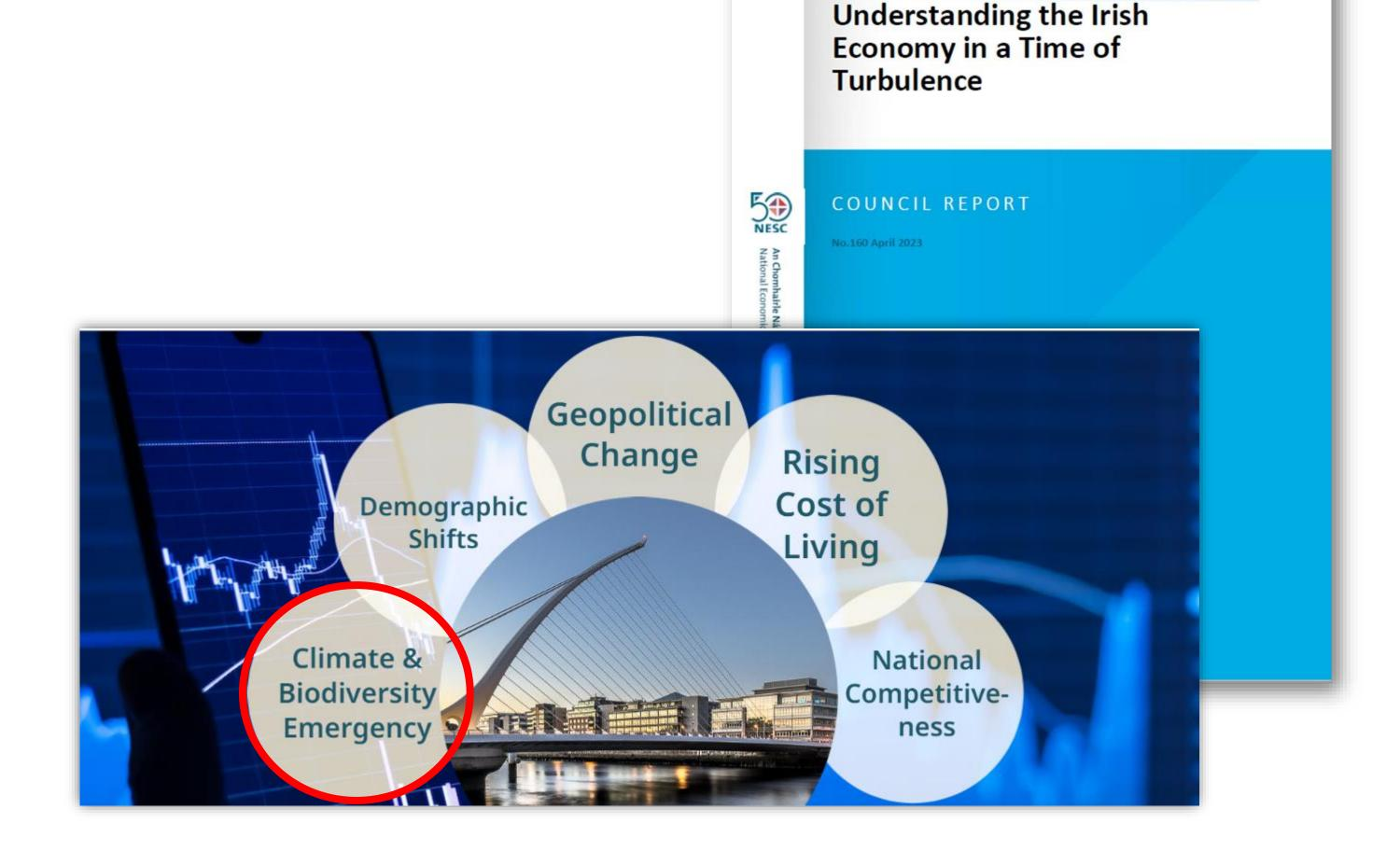
- Main sources of turbulence
- •Ireland's enterprise economy
- •The capacity and cohesion challenges
- •Council's recommended policy response

			Understanding the Irish Economy in a Time of Turbulance	1
			Understanding the area as a second se	\
		National Economic & Social Council		
				37
				37
			4.4 Making Work More Attractive	38 39
			4.4 Introduction	40
			1-1-1-100 01 0000	42
			4.4.2 Exploration of Good State Stat	42
		\		
	Contents		chapter 5	
	Comme	vi	Conclusion	_
		1	2022	5
		1	List of Figures  Figure 1.1: Components of Population Change (average annual figures), 1981–2022  Figure 2.1: Annual Percentage Change in Value of Exports from Irish- and Foreign-Owned Companies, 201  Figure 2.1: Annual Percentage Change in Value of Exports from Irish- and Foreign-Owned Companies, 2013–2021	11-2021 13
	Executive Summary	2	Figure 1.1: Components of Population Charles of Exports from Irish- and Foreign-Overhood	14
	Chapter 1 Ireland's Economy in a Turbulent World	3 4	Figure 2.1: Annual Percentage Change in Value of Cap.  Figure 2.1: Annual Percentage Change in Value of Cap.  Figure 2.2: IDA Ireland Projects, 2012–2021  Figure 2.3: Annual Percentage Change in Total Employment and Agency-assisted Companies, 2013–2021  Figure 2.3: Annual Percentage Change in Total Employment and Agency-assisted Companies, 2013–2021  Figure 2.3: Annual Percentage Change in Total Employment and Agency-assisted Companies, 2013–2021	15
	Introduction	6	signre 2.2: IDA Ireland Projects, 2012–2024	25
	climate and Biodiversity Cities to	7	Figure 2.3: IDA Ireland Projects, 2012-2014  Figure 2.3: Annual Percentage Change in Total Employment and Agency-assisted 60th, Figure 2.3: Annual Percentage Change in Total Employees (aged 15+) Earning NMW or Less, 2016–2021  Figure 3.1: Total Number/Share of Employees (aged 15+) Earning NMW or Less, 2016–2021	
	Demographic Shirts	9	Figure 3.1: Total Number/Share of Employees (*)	
	Geopolitical Change	9	Figure 2:	6
	1.4 Rising Cost of Living 1.5 Maintaining National Competitiveness	10		8-
	1.6 Maintaining National	10	List of Boxes	11
	1.7 Conclusion	11	Box 1.1: The Dependency Ratio	13
	1.7  chapter 2  The Enterprise Economy: Key Features and Performance  taxcoduction	12	Box 1.2: War in Ukraine Box 2.1: White Paper on Enterprise 2022-2030 Box 2.1: White Paper on Enterprise	23
	Introduction	12 14		32
	Nature of Ireland's Enterprise	15		
	Export Orientation	16	Box 3.1: Selected notation  Box 4.1: Preparing for Future Costs	
	Role Olivo	17 18		26
	2.2.3 supports for Enterprise 2.2.3 competitiveness and Productivity 2.2.4 competitiveness and Productivity		List of Tables Table 3.1: Employees Earning the NMW or Less, by Sector, 2019–2021 Table 3.6: Convistent Poverty Rates of Various Groups, 2001–2022	27
	Performance of the Enter	19 19	Table 3.1: Employees Earning the NMW or Less, by Sector, and Table 3.1: Employees Earning the NMW or Less, by Sector, and Table 3.2: Consistent Poverty Rates of Various Groups, 2001–2022	
	2.3 2.4 Conclusion	20	Table 3.1: Employed Poverty Rates of Various Groups	
		20	Table 3.2. Communication	
	and and chairers	21		
	3.1 Introduction Capacity Challenge	24		
	3.4 secus on Housing	28		
	school on Challenge	29 29		
	3.3 Conclusion	30		
1	3.4	30		
	Vision and Action in Turbulent Times	31		
	4.1 Introduction 4.2 Fiscal Sustainability and Investment	33		
		34		
		34 35		
	Acting to Realise Net Zero	35		
	4 3.1 Introduction	36 36		
		30		
	Alearnative Political Lincolneive Halland			
	4.3.4  4.3.5  Mechanisms for a Fair and inclusive			
			iv	
			TV .	
		iii	V	



## Turbulence: The Climate and Biodiversity Emergencies

- Rising average temperatures
- Declining biodiversity
- Physical risks to the economy
- Transition risks to the economy
- Higher costs for business
- Stimulate innovation



Taighde, Idirphlé, Comhairle Research, Dialogue, Advice

Taighde, Idirphlé, Comhairle Research, Dialogue, Advice

**Understanding the Irish** 

**Economy in a Time of** 

**Turbulence** 

COUNCIL REPORT



#### Turbulence: Demographic Shifts

- Growing population
- The role of migration
- Investing in economic and social infrastructure
- Declining dependency ratio
- Rising age-related expenditure





#### Turbulence: Geopolitical Change

- A small, open economy
- Weakening globalisation
- Geopolitical rivalry
- Invasion of Ukraine
- Deficit in Global Leadership
- Brexit





## Turbulence: The Rising Cost of Living

- Post-pandemic prices rises
- Invasion of Ukraine
- Pre-existing high domestic costs
- Continuing inflation forecasted
- Spill-over effects
- Property inflation
- Disproportionate impact
- •Some easing ahead?



Taighde, Idirphlé, Comhairle Research, Dialogue, Advice

Understanding the Irish

**Economy in a Time of** 

**Turbulence** 



## Turbulence: Maintaining National Competitiveness

- Multifaceted concept which includes the cost of doing business
- Inflation -> national competitiveness -> prosperity, employment,
   and standards of living
- Challenges viable firms
- Dampens longer-term investment
- Harms domestically focused firms
- Lowers confidence
- Presents risk of a spiral





#### Ireland's Enterprise Economy

- Exhibiting resilience
- Strong enterprise base
- Concentration risks
- Driver of progress:
  - Employment;
  - Incomes;
  - Equality;
  - Gender pay gap;
  - Poverty rates; and
  - Attracting skills





### Challenge 1: Capacity

- Managing constraints in the delivery of services and infrastructure
- Addressing vulnerability to society and economy
- Constraints impact on capital spending
- Future success depends on improving capacity in key areas
- Focus on housing and homelessness
  - Wide ranging impact





#### Challenge 2: Cohesion

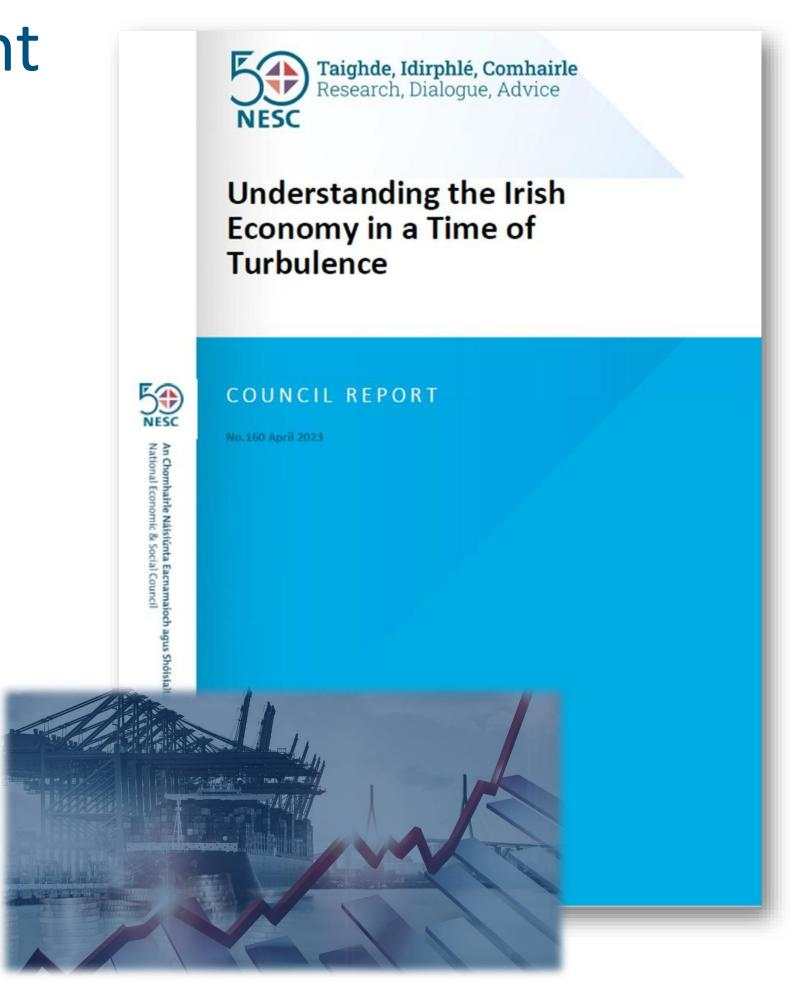
- Cohorts more weakly connected to the enterprise economy
- Progress and resilience is evident
- Significant steps taken by the State
- But, little change for certain groups
- Tackling low pay, low hours of work available, and precarity
- Competitiveness and addressing 'the problem of low pay'
- Sectoral challenge





## Line of Action 1: Fiscal Sustainability and Investment

- Stable and sustainable macroeconomic policy
- Well-regulated financial systems and well-functioning markets
- A framework for saving excess tax revenue
  - New Pensions Reserve Fund
- Maintain investment to be counter-cyclical
- Focus on housing
  - Previous NESC work and Housing Commission
  - Openness to new ideas





#### Line of Action 2: Acting to Realise Net Zero

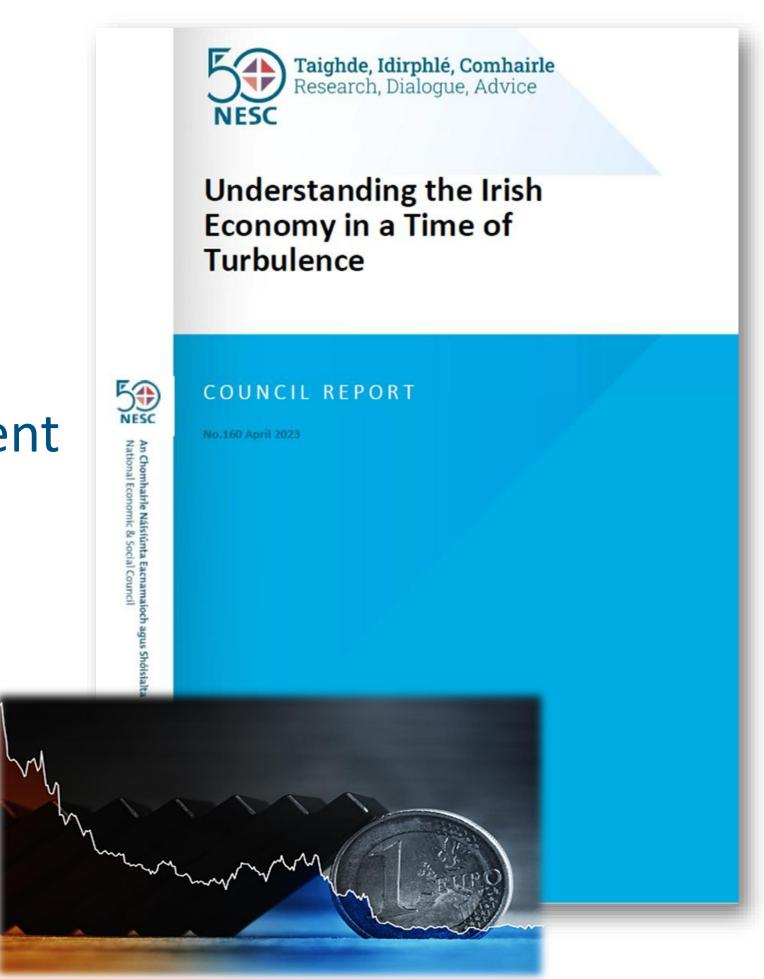
- Demand reduction measures
- Policy action to meet commitments, targets, and ceilings
- Deliver clean energy infrastructure
- •Re-imagine enterprise for net zero
- Research link between competitiveness and climate action
- Alternative pathways to prosperity
- New just transition mechanisms





#### Line of Action 3: Making Work Attractive

- Understand the impacts of 'bad jobs'
- Transpose the EU Adequate Minimum Wage Directive
- Examine earnings, security, and quality of the working environment
- •Research the link between low pay and productivity in Ireland
- Re-examine the barriers to work
  - Literacy, early school leaving, cost of services, disadvantage...





#### Conclusion

"Ireland will become a resilient, sustainable, thriving net zero economy, environment, and society, using innovation and collective preparedness to shape the future we want to achieve" (NESC, 2020)

- Inform debate as well as action
- Encourage awareness of future generations
- Promote 'cathedral thinking'
- Be constructive and place-based
- Further the common good
- Deliver for all
- Build societal trust





# DISCUSSION

Visit our website nesc.ie